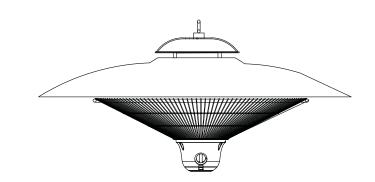


OWNER'S MANUAL **PATIO HEATER** MODEL # HIL-PHE-1500BR



#### ATTACH YOUR RECEIPT HERE

Serial Number \_\_\_ Purchase Date —

Questions, problems, missing parts? Before returning to your retailer, call our customer service department at 1-888-775-1330, 7 a.m. - 4 p.m., PST, Monday - Friday. Or email our warranty department at warranty department email our warranty department at warranty@zapatioheaters.com

IMPORTANT INSTRUCTIONS) Warning:

- ♦ Do not use the heater with a programmer, timer, separate remote-control system or any other device that switches the heater on automatically, since a fire risk exists if the heater is covered or positioned incorrectly.
- ♦ It's dangerous to install the appliance close to curtains and other combustible materials.
- ♦ Do not use the heater in reach of a shower, bath or a swimming pool.
- ♦ Heater should not be installed immediately below or above a socket-outlet
- ♦ If the supply cord is damaged, it must be replaced by the
- manufacturer, its service agent or a similarly qualified person in order to avoid a hazard.
- $\Diamond$  In order to avoid overheating, do not cover the heater.
- ♦ Children should not play with /around or operate heater
- ♦ Keep the appliance and its cord out of reach of children less than 8 years.
- ♦ WARNING: This heater is not equipped with a device to control the room temperature. Do not use this heater in small rooms when they are occupied by persons not capable of leaving the room on their own, unless constant supervision is provided
- ♦ Pay attention that, no combustible material due to Wind or other environmental influences covers or obstructs the appliance, such as curtains, marquees, flags, plastic foil etc.
- ♦ CAUTION Some parts of this product can become
- very hot and cause burns. Particular attention has to be

given where children and vulnerable people are present.

Questions, problems, missing parts? Before returning to your retailer, call our customer service department at 1-888-775-1330, 7 a.m. - 4 p.m., PST, Monday - Friday. Or email our warranty department at warranty @zooctiche email our warranty department at warranty@zapatioheaters.com

When using this electric unit, basic safety precautions should be followed to reduce the risk of fire, electric shock, and injury to persons, including the following: 1.Read ALL instructions before using this unit.

- 2. CAUTION: Risk of Electric Shock. DO NOT open or try to repair the heater yourself. 3. This heater may get hot when in use. To avoid burns, DO NOT let bare skin touch hot
- surfaces. If provided, use handles when moving this heater. 4. Keep combustible materials, such as furniture, pillows, bedding, paper, clothes, and curtains at least 3 ft from the front of the heater and keep them away from the sides, top, and rear.
- DO NOT place towels or other objects on the heater. 5. Extreme caution is necessary when any heater is used by or near children or the disabled, or when the heater is left operating while unattended.
- 6. DO NOT operate any heater with a damaged cord or after the heater malfunctions, has been drooped or damaged in any manner. Return heater to authorized service
- facility for examination, electrical or mechanical adjustment, or repair. 7. This heater is not intended for use in bathrooms, laundry areas and similar indoor locations. NEVER locate heater where it may fall into a bathtub or other water container. To
- protect against electrical hazards, DO NOT immerse in water or other liquids. 8. DO NOT touch the control panel with a wet hand. 9. DO NOT run cord under carpeting. DO NOT cover cord with throw rugs, runners, or similar coverings. Arrange cord away from traffic area and where it will not be tripped over.
- 10. DO NOT insert or allow foreign objects to enter any ventilation or exhaust opening as this may cause an electric shock or fire, or damage the heater.
- 11. To prevent a possible fire, DO NOT block the air intakes or exhaust in any manner. DO NOT use on soft surfaces, like a bed, where openings may become blocked. 12. A heater has hot and arcing or sparking parts inside. DO NOT use in areas where gasoline,
- paint, explosive and/or flammable liquids are used or stored. Keep unit away from heated surfaces and open flames. 13. Avoid the use of an extension cord because the extension cord may overheat and cause a risk
- of fire. However, if you have to use an extension cord, the cord shall be 1.5m m<sup>2</sup> minimum size. To disconnect heater, turn controls to OFF. 16. Always turn off the unit before moving or cleaning, or whenever the heater is not in use.
- 17. Use only for intended household use as described in this manual. Any other use not recommended by the manufacturer may cause fire, electric shock, or injury to persons. The use of attachments not recommended or sold by unauthorized dealers may cause hazards.
- 18. Always use on a dry, level surface. Use on ceiling only. 19. WARNING: To reduce the risk of fire or electric shock, DO NOT use this unit with any solid-state speed control device.
- 20. DO NOT attempt to repair or adjust any electrical or mechanical functions on this unit. Doing so will void your warranty. The inside of the unit contains no user serviceable parts. Qualified personnel should perform all servicing only. 21. Connect to properly grounded outlets only.
- 22. This appliance is not intended for use by persons (including children) with reduced physical. Sensory or mental capabilities, or lack of experience and knowledge, unless they have been given supervision or instruction concerning use of the appliance by a person responsible for their safety.

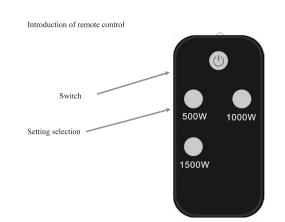
Questions, problems, missing parts? Before returning to your retailer, call our customer service department at 1-888-775-1330, 7 a.m. - 4 p.m., PST, Monday - Friday. Or email our warranty department at warranty@zapatioheaters.com

23. Children should be supervised to ensure that they do not play with the appliance.

24. The marketing concerning covering shall be visible after the heater has been installed.


SPECIFICATIONS

110-120V (60Hz) Voltage Rating Power Comsumption 1.37 in.(W)\*1.37 in.(D)\*0.78 in.(H) 3.521bs Unit Weight



Questions, problems, missing parts? Before returning to your retailer, call our customer service department at 1-888-775-1330, 7 a.m. - 4 p.m., PST, Monday - Friday. Or email our warranty department at warranty @ropolish email our warranty department at warranty@zapatioheaters.com

#### PRODUCT DIAGRAM



## OPERATING INSTRUCTIONS

A..Place the heater on a firm, level ceiling surface;

B.The Hook on the ceiling hanging the Patio Heater must be able to undertake a weight 3 or 4 times that of the Patio Heater itself.

C.Place the Hook around the Ceiling Hook and clip on any Ring of the Chain to adjust the height of the Patio Heater to the Floor. D.The distance between the bottom of the Patio Heater to the Floor must be over 1.8m, and the

distance between heater and ceiling must be at least 30cm. E. These appliances must be supplied with proper voltage and frequency (AC220-240V, 50Hz),

and connected to an individual, properly grounded branch circuit, protected by a circuit breaker which in accordance with wiring ruls. power cord of this appliance must be fastened with the chain, installation can only be carried out by qualified person in order to avoid a hazard.

F.Only operate the heater when it is in the upright position. The heater is equipped with three heat settings heat setting. The switch on the heater head is used to control the heat setting.(I) for 500 W, The(II) 1000 W, The(III) 1500 W, The 0 position is off.

## G.Controlled by rocker switch which is circle and waterproof, safety and convenience.

## MAINTENANCE

- Turn off the circuit breaker before maintenance and let the unit cool completely. To keep the heater clean, the outer shell may be cleaned with a soft, damp cloth. You may
- use a mild detergent if necessary. After cleaning, dry the with a soft cloth. DO NOT use alcohol, gasoline, abrasive powders, furniture polish, or rough brushes to
- clean the heater. This may cause damage or deterioration to the surface of the heater · Although this heater is outdoor approved(Balconies and patios), DO NOT immerse the heater in water for your safety. Wait until the unit is completely dry before use.
- Questions, problems, missing parts? Before returning to your retailer, call our customer

Questions, problems, missing parts r Delote returning to your rotation, service department at 1-888-775-1330, 7 a.m. - 4 p.m., PST, Monday - Friday. Or email our warranty department at warranty@zapatioheaters.com

## STORAGE

If the heater will not be used for a long period of time, store it in a cool, dry location when not in use. To prevent dust and dirt build-up, use the original packaging to repack the unit.

## TROUBLE SHOOTING

If the heater will not operate, please check the following before seeking repair

· Check if electricity to the main fuse is working.

 Make certain the power switches are turned on. If not, choose a setting DISPOSAL

**Environmental Protection** 

Waste electrical production should not be disposed of with household waste. Please recycle where facilities exist. Check with your Local Authority or retailer for recycling advice.

Questions, problems, missing parts? Before returning to your retailer, call our customer

Service department at 1-888-775-1330, 7 a.m. - 4 p.m., PST, Monday - Friday. Or email our warranty department at warranty@zapatioheaters.com

## ONE-YEAR LIMITED WARRANTY

Do not return this product to the store where you purchased it. Please call **1-888-775-1330** for assistance.

Only return this product to the store if it was purchased within 90 days. If you have problems after 90 days of purchase, please CALL **1-888-775-1330.** DATED PROOF OF PURCHASE REQUIRED FOR WARRANTY SERVICE. Or email the warranty department at

This product is inspected, tested and carefully packaged to minimize the chance of damage during shipment. If a part (excluding light bulbs and fuses\*) within one year from the date of purchase proves to be defective in material or fabrication under normal use, the part will be repaired or replaced. The Company's obligation under the warranty is to replace or repair defective parts at our discretion. Any expenses or damage resulting from the installation, removal or transportation of the product will be the responsibility of the owner and are not covered by this warranty. The owner assumes all other risks arising out from the use or misuse of the product. The warranty will be void if the product damage or failure is deemed by the Company to be caused by accident, alteration, misuse, abuse, incorrect installation or removal, or connection to an incorrect power source by the owner. The Company neither assumes, nor authorizes any person or entity to assume for it any obligation or liability associated with its products.

\* Light bulbs and fuses are not covered under this warranty. If you have any questions regarding the warranty or service, please call our toll free number: 1-888-775-1330.

# **Distributed by:** AZ Patio Heaters, LLC

Toll Free Number 1-888-775-1330 Sales Service and Repair www.azpatioheaters.com

Questions, problems, missing parts? Before returning to your rotation, sale and service department at 1-888-775-1330, 7 a.m. - 4 p.m., PST, Monday - Friday. Or email our warranty department at warranty@zapatioheaters.com Questions, problems, missing parts? Before returning to your retailer, call our customer